### Class of 2022 POST-GRADUATION INDUSTRY REPORT



Each year, Swarthmore College Career Services partners with Institutional Research, Admissions, Alumni Relations & Academic Success to survey graduating students on their <u>post graduation outcomes</u> for up to six months after graduation.

The Class of 2022 includes 404 graduates who graduated between December 2021 and May 2022.

This report examines the hiring by industry (timelines, salaries, offer methods) among 259 working within six months of graduation (68% of the known outcomes for the class).

In order to provide substantial details about each industry, some industries have less information and combined data from previous class years. Unless indicated, the data comes just from the Class of 2022.

### Contents

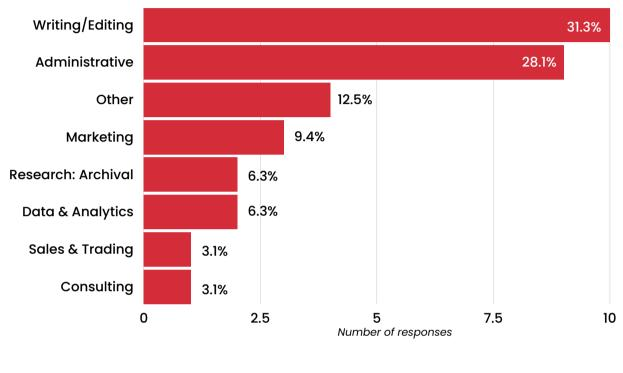
- 02 Arts, Media & Design
- 03 Consulting
- 05 Education
- 07 Engineering & Manufacturing
- **08** Financial Services
- **10** Government & Politics
- 11 Healthcare
- 12 Legal
- 13 Non-Profit
- 14 Research/Think Tank
- 15 Technology

This report was prepared by Andres Perez Correa '22, Marketing & Engagement Coordinator.

### First Jobs in Arts, Media & Design

### Job Function Breakdown

Responses: 32\*\*\*



### Sample Employers & Job Titles\*\*

GroupM, Associate Morton Contemporary Gallery, Intern Red Hen Press, Marketing & Media Intern Red Ventures, Associate Data Engineer The Daily Yonder, Reporter Vitrina A.I., Inside Sales Business Development Dallas Museum of Art, McDermott Intern for Adult Programs and A&LL NBCUniversal, Associate Reporter, CNBC The Experiment, Publishing Intern Yen Press, Editorial Assistant Intern

### Majors Represented

English Literature (3) History (2) Economics (2) Art History<sup>o</sup> Art<sup>o</sup> Biology Computer Science Gender & Sexuality Studies Linguistics<sup>o</sup> Peace & Conflict Studies Sociology & Anthropology Theater<sup>o</sup>

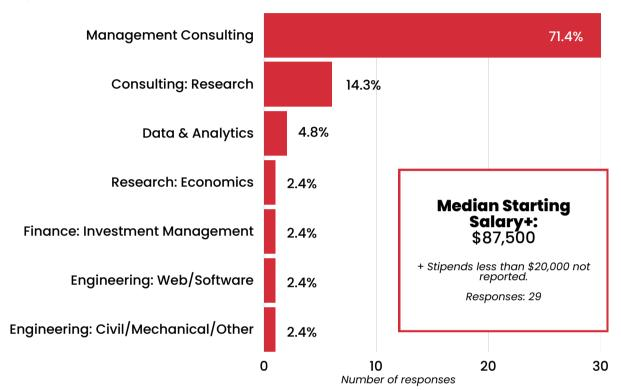
°Refers to a graduate with an additional major.

\*\*Data includes from the Classes of 2022, 2021, and 2020 in order to have a comprehensive data set. \*\*\*Data includes from the Classes of 2022, 2021, 2020, 2019, 2018 in order to have a comprehensive data set.

# First Jobs in Consulting

### Job Function Breakdown

Responses: 42



#### Sample Employers & Job Titles

Accenture, Cyber Security Analyst AlphaSights, Analyst Analysis Group, Inc., Analyst Bain & Company, Associate Consultant Boston Consulting Group, Associate Cornerstone Research, Analyst Deloitte, Strategy Analyst ERG, Junior Environmental Analyst FTI Consulting, Disputes Advisory Services Consultant FW Cook, Consultant GHD, Water Resources Engineer ICF, Sustainability and Energy Researcher Kearney, Business Analyst L.E.K. Consulting, Associate Mathematica, Research Associate NAXION, Research Analyst NERA Economic Consulting, Research Associate The Brattle Group, Economic Research Analyst TRUE, Analyst

#### °Refers to a graduate with an additional major.

#### **Majors Represented**

Economics (24) Mathematics (7) Engineering (5) Political Science (4) Sociology & Anthropology (3) Environmental Studies (3) Psychology (3) Peace & Conflict Studies (2) Chinese° English Literature French And Francophone Studies° Global Public Health° History Medical Anthropology° Physics

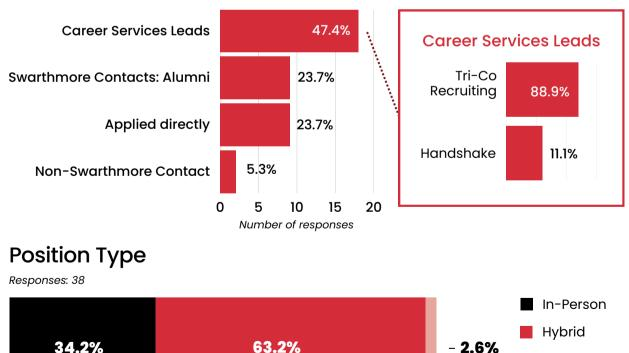
### First Jobs in Consulting

### Offer Dates Timeline



#### How Graduates Found their Opportunity

Responses: 38



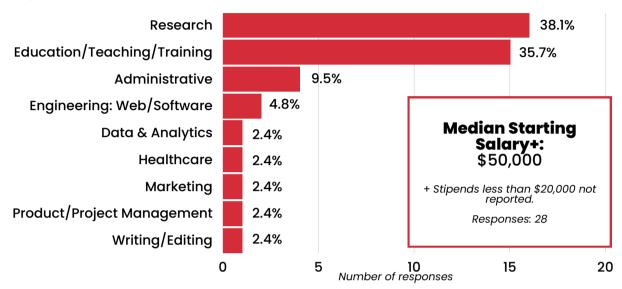
Remote

## First Jobs in Education

Higher Education (60%), K-12 Education (33%) and Other (7%) Education industries

### Job Function Breakdown

Responses: 42



#### Sample Employers & Job Titles

#### Higher Education (60%):

Carnegie Mellon University, Research Programmer Harvard Medical School, Research Assistant Johns Hopkins University, Software Engineer, Applied Physics Laboratory Swarthmore College, Admissions Counselor University of California, Berkeley, Lab Assistant

#### K-12 Education (33%):

Belmont Charter, Teacher Creative and Performing Arts High School, Student Teacher Japan Exchange & Teaching Program (JET), Assistant Language Teacher Kohelet Yeshiva High School, Physics, Math and Computer Science teacher

#### Other Education (7%):

12PLUS, Student Advisor CampusESP, Product Owner Carnegie Mellon University, Research Programmer Modern Language Association, Assistant Publications Coordinator

°Refers to a graduate with an additional major.

### **Majors Represented**

Biology (6) Political Science (6) Economics (6) Art (4) Computer Science (4) Mathematics (4) Peace & Conflict Studies (4) Psychology (4) Educational Studies (3) Astrophysics (2) Cognitive Science (2) English Literature & Educational Studies (2) Neuroscience (2) Art History<sup>o</sup> Asian Studies<sup>o</sup> Cross Cultural Psychology<sup>o</sup> Economics & Educational Studies<sup>o</sup> Engineering<sup>o</sup> English Literature<sup>o</sup> Global Francophone Studies<sup>o</sup> History Linguistics & Russian Language<sup>o</sup> Medical Anthropology<sup>o</sup> Musico Philosophy Physics Psychology & Educational Studies<sup>o</sup> Theater Urban Studies

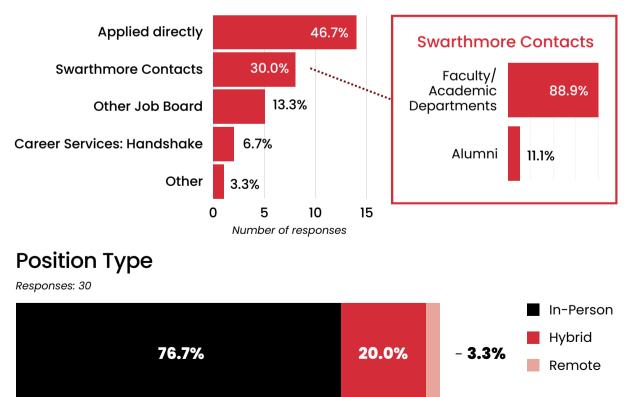
### First Jobs in Education

### Offer Dates Timeline



#### How Graduates Found their Opportunity

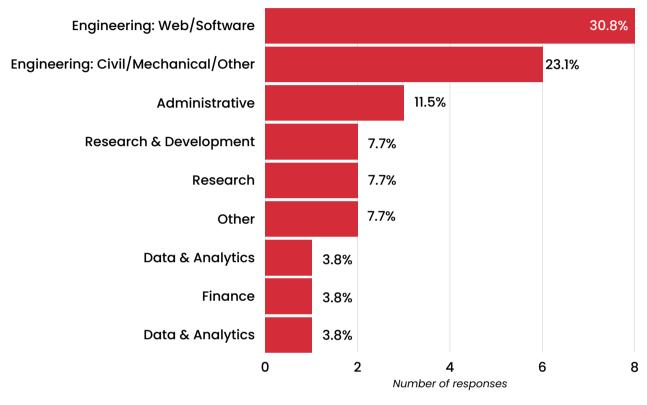
Responses: 30



### First Jobs in Engineering & Manufacturing

### Job Function Breakdown

Responses: 26\*\*\*



### Sample Employers & Job Titles\*\*

AECOM, Civil Engineer DeNovo Solutions, Junior Data Scientist Flexport, Client Solutions Specialist Lockheed Martin, Research Scientist LaFrance Corp, Mechanical Engineer McMaster-Carr, Software Developer Northrop Grumman, Software Engineer Oceaneering, Electrical Engineer I Qualcomm, Engineer Raytheon, Associate Scientist SpaceX, Space Lasers Engineer Syncro Medical, Associate Software Engineer

### **Majors Represented**

Engineering (3) Economics<sup>o</sup> History<sup>o</sup> Neuroscience Peace & Conflict Studies<sup>o</sup> Psychology Spanish<sup>o</sup>

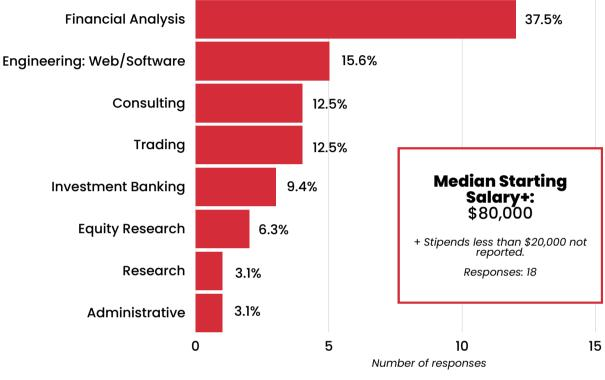
°Refers to a graduate with an additional major.

\*\*Data includes from the Classes of 2022, 2021, and 2020 in order to have a comprehensive data set. \*\*\*Data includes from the Classes of 2022, 2021, 2020, 2019, 2018 in order to have a comprehensive data set.

## First Jobs in Financial Services

### Job Function Breakdown

Responses: 32



#### Sample Employers & Job Titles

AGC Partners, Investment Bankina Analyst Big Idea Ventures, Program Associate BLK Capital Management, Equity Research Analyst Cambridge Associates, Investment Analyst Citi, Financial Analyst DRW, Quantitative Trading Analyst Ernst and Young, People Advisory Services Everest Reinsurance, Software Developer Federal Reserve Bank of Philadelphia, Senior Research Assistant Goldman Sachs, Equities Franchise Manager Hamilton Lane, Analyst, Evergreen Fund International Finance Corporation, Consultant JPMorgan Chase & Co., Investment Banking Analyst Orbit Partners, Associate Public Financial Management, Financial Advisory Analyst SIG, Software Engineer Vanguard, Application Engineer



°Refers to a graduate with an additional major.

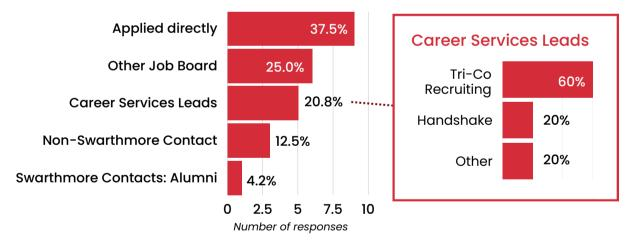
## First Jobs in Financial Services

### Offer Dates Timeline

Responses: 24 8 29.2% Number of responses 6 20.8% 4 12.5% 8.3% 8.3% 8.3% 2 4.2% 0 Octor later Jule Ponier JUN AUS SOR OCT MON DEC JOL FED NOT POL NON JUN AUG SER 2021 2022

### How Graduates Found their Opportunity

Responses: 24



### **Position Type**

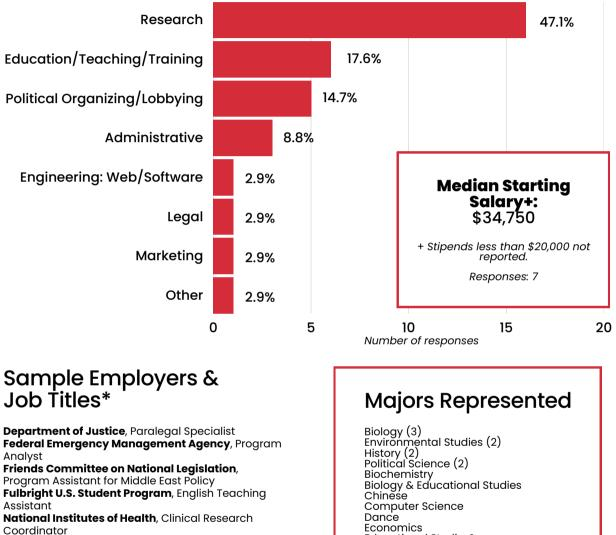
Responses: 24



### First Jobs in Government & Politics

### Job Function Breakdown

Responses: 34\*\*



Ballotpedia, Researcher

**Chandra X-Ray Observatory**, Science Operations Team Mission Partner

Québec Foreign Office Boston, Public Affairs Intern San Francisco Planning Department, Planner 1 Federal Reserve Bank of Kansas City, Research Associate White House Council of Economic Advisers, Research Assistant Jennifer O'Mara for State Representative, Campaign

\*Data includes from the Classes of 2022 and 2021 in order to have a comprehensive data set.

Manager

Sunrise Movement, Distributed Organizer

Environmental Studies (2) History (2) Political Science (2) Biochemistry Biology & Educational Studies Chinese Computer Science Dance Economics Educational Studies<sup>o</sup> Engineering English Literature Gender & Sexuality Studies Global Politics & Policies Latin Linguistics Medical Anthropology Neuroscience Peace & Conflict Studies Political Science

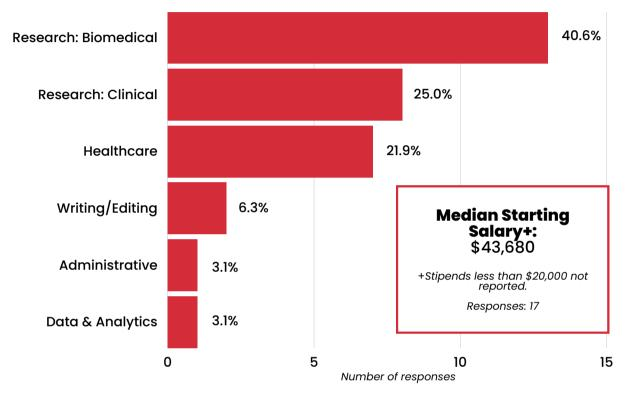
\*\*Data includes from the Classes of 2022, 2021 and 2020 in order to have a comprehensive data set.

°Refers to a graduate with an additional major.

### First Jobs in Healthcare

### Job Function Breakdown

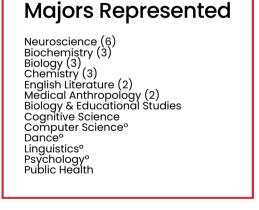
Responses: 32\*



#### Sample Employers & Job Titles

Boston Children's Hospital, Research Assistant Boston Specialists, Clinical Assistant Children's Hospital of Philadelphia, Medical Research Assistant Dana-Farber Cancer Institute, Clinical Research Coordinator Digestive Disease Consultants, Administrative Assistant Massachusetts General Hospital, Clinical Research Coordinator NYU Langone Health, Program Associate PCC Community Wellness Center, Medical Home Network Care Coordinator Penn Medicine, Lab Manager Philadelphia Eye Associates, Medical Assistant The Pediatric Orthopedic Center, Office Assistant and **Clinical Researcher** 



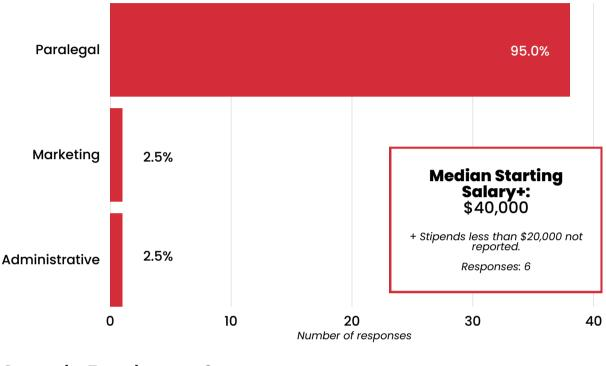


°Refers to a graduate with an additional major. \*Data includes from the Classes of 2022 and 2021 in order to have a comprehensive data set.

## First Jobs in Legal

### Job Function Breakdown

Responses: 40\*\*\*



# Sample Employers & Job Titles\*\*

Center for Appellate Litigation, Paralegal/Client Advocate Cleary Gottlieb Steen & Hamilton, Corporate Law Paralegal

Cleary Gottlieb Steen & Hamilton, Private Funds Paralegal Cravath, Swaine & Moore, Litigation Paralegal Community Legal Services of Philadelphia, Paralegal DeCosmo Law, Paralegal Gunderson Dettmer, Corporate Clerk Landau, Hess, Simon, Choi & Doebley, Assistant Paralegal Latham & Watkins, Public Relations Assistant Pachuta and Kammerman, Paralegal Partners For Justice, Public Defense Paralegal Sher Tremonte, Paralegal Sidley Austin, Project Assistant Skadden, Arps, Slate, Meagher & Flom, Legal Assistant

### **Majors Represented**

History (4) Political Science (3) Neuroscience (2) Peace & Conflict Studies (2) Arabic Studies° Black Studies Comparative Literature° Economics° English Literature Film & Media Studies° Philosophy Political Science & Environmental Policy° Psychology° Spanish°

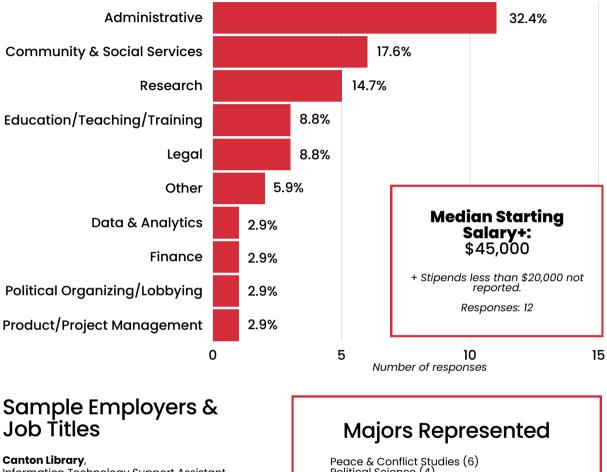
°Refers to a graduate with an additional major.

\*\*Data includes from the Classes of 2022, 2021 and 2020 in order to have a comprehensive data set. \*\*\*Data includes from the Classes of 2022, 2021, 2020, 2019, 2018 in order to have a comprehensive data set.

## First Jobs in Non-Profits

### Job Function Breakdown

Responses: 34\*\*



Information Technology Support Assistant Carnegie Endowment for International Peace, Junior Fellow Impact Justice, Food in Prison Intern National Digital Inclusion Alliance (NDIA), Data & Research Manager National Museum of Mathematics, Exponent Fellow Reconciliation Canada, Project Manager SEIU UHW, Research Analyst SquashBusters, Academic Coordinator The Aloha Foundation, Outdoor Instructor Thomas J. Watson Fellowship, Fellow VietLead, Youth Program Coordinator Peace & Conflict Studies (6) Political Science (4) Economics (3) Art (2) History (2) Psychology (2) Architectural Studies Black Studies° Cognitive Science Computer Science° Environmental Studies° French And Francophone Studies° Gender & Sexuality Studies Global Economic Development° Linguistics & Educational Studies Mathematics° Music Political Science, Philosophy & Economics Sociology & Anthropology

<sup>o</sup>Refers to a graduate with an additional major.
\*\*Data includes from the Classes of 2022, 2021 and 2020 in order to have a comprehensive data set.

### First Jobs in Research/Think Tanks

#### 25 75.9% Research Number of responses Other/General 45.5% 20 18.2% Biology 13.6% **Economics** Archival 4.5% 15 Biomedical 4.5% Clinical 4.5% Energy/Environmental 4.5% Policy & Politics 4.5% 10 5 10.3% 10.3% 3.4% 0 Data & Analytics Engineering: Web/Software Research Administrative

### Job Function Breakdown

Responses: 29\*\*\*

### Sample Employers & Job Titles\*\*

American Institutes for Research, Research Assistant, Education Statistics Broad Institute of MIT and Harvard, Associate Computational Biologist Carnegie Endowment for International Peace, James C. Gaither Junior Fellow Institute for Defense Analyses, Research Associate Institute for the Study of War, Intern MITRE Corporation, Modeling and Simulation Engineer Pacific Northwest National Laboratory, Computational Biologist Research Associate The Broad Institute, Associate Computational Biologist I The Urban Institute, Research Assistant Majors Represented Computer Science (3) Biology (2) Mathematics (2) Black Studies & Educational Studies Economics Economics & Educational Studies Engineering Environmental Studies° Political Science

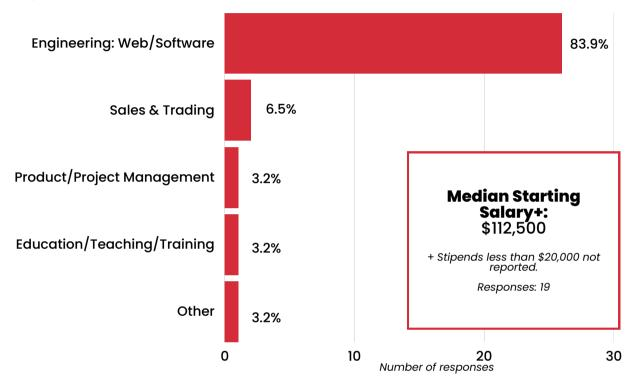
°Refers to a graduate with an additional major.

\*\*Data includes from the Classes of 2022, 2021, and 2020 in order to have a comprehensive data set. \*\*\*Data includes from the Classes of 2022, 2021, 2020, 2019, 2018 in order to have a comprehensive data set.

## First Jobs in Technology

### Job Function Breakdown

Responses: 31



## Sample Employers & Job Titles

Alarm.com, Software Engineer Bloomberg, Software Engineer British Telecom, Cybersecurity Sales Graduate Cloudfare, Software Engineer Epic, Quality Manager Epic, Software Developer Flipboard Inc., Software Engineer Front, Inbound Sales Development Representative Google, Software Engineer MathWorks, Associate Engineer Meta, Software Engineer Microsoft, Software Engineer Palantir Technologies, Software Engineer Salesforce, Software Engineer Workday, Software Development Engineer Zoom Video Communications, ML Engineer

### **Majors Represented**

Computer Science (25) Economics (6) Mathematics (4) Engineering (3) Arabic Studies° Art History° Biology Film & Media Studies° Neuroscience° Peace & Conflict Studies° Philosophy° Physics° Psychology Spanish° Theater°

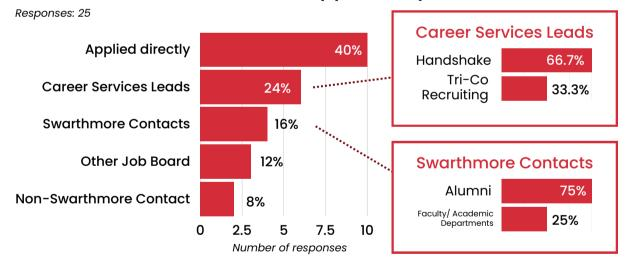
°Refers to a graduate with an additional major.

## First Jobs in Technology

### Offer Dates Timeline



### How Graduates Found their Opportunity



### Position Type

Responses: 24 25.0% 58.3% 16.7% In-Person Remote Remote