# **OUTCOMES REPORT**
















Syracuse University Career Services

# FIRST DESTINATIONS **FOR THE CLASS OF 2017**

## **TABLE OF CONTENTS**

Class Highlights	2
Syracuse University Summary Report	3
Graduate School Breakdown	4
SUMMARY RESPORTS BY SCHOOL/COLLEGE	
School of Architecture	5
The College of Arts & Sciences	6
School of Education	7
College of Engineering & Computer Science	8
David B. Falk College of Sport & Human Dynamics	9
School of Information Studies	10
Martin J. Whitman School of Management	11
S.I. Newhouse School of Public Communications	12
College of Visual & Performing Arts	13

2



The Class of 2017 consists of graduates from undergraduate programs who were awarded degrees in July, August, December 2017 and May and June 2018. This report is based on information on 2,788 out of 3,690 undergraduate degree recipients representing a 75% knowledge rate.

#### **OUTCOMES OVERVIEW**

84%

career outcome rate
(full and part-time
employed, military,
participating in a
volunteer or service
program and attending
graduate school)

90%

position related to career goals

1%

pursuing an internship post-graduation

49%

obtained fulltime position by graduation

\$50,776

average base salary

## **TOP JOB SOURCES**

obtained position via

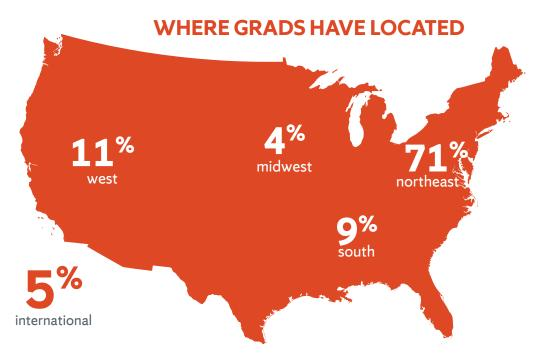
**58**%

campus connection

**20**%

networking

18% applied directly to organiztion



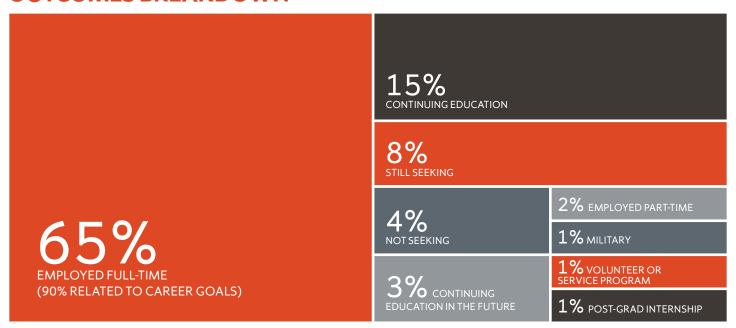
Data for this report is compiled from information collected by Syracuse University Career Services and various academic units across campus. The information consists mostly of survey responses from graduates, but also includes knowledge gained through LinkedIn and faculty/staff reporting.

The information in this report is collected and compiled following the National Association of Colleges and Employers (NACE) standards and protocols for the collection and dissemination of graduating student initial career outcomes information for undergraduates.

Graduates who completed majors in multiple schools at Syracuse University are reported in the results for each school and college.

# **2017 Summary Report** SYRACUSE UNIVERSITY

## **OUTCOMES BREAKDOWN**



#### **ACCEPTED IORS**

ACCEPTED JOBS		
49%	before graduation	
28%	0-3 months after	

3-6 months after

6+ months after

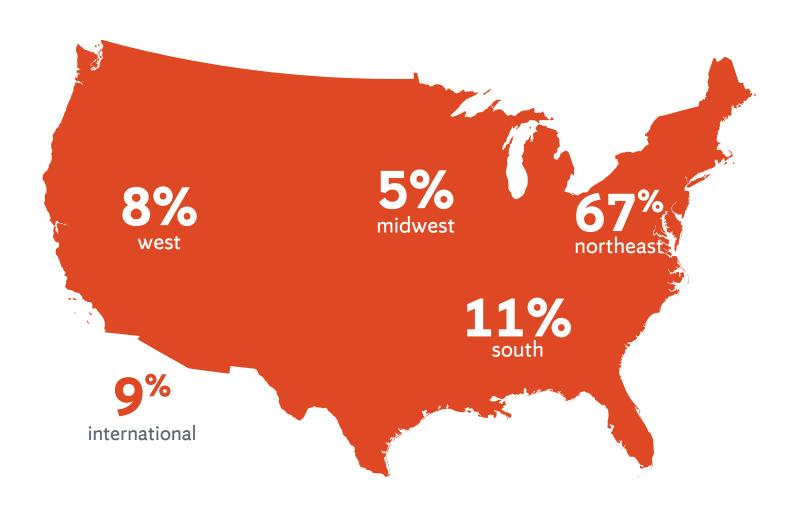
16%

## **TOP EMPLOYERS**

Amazon	Macy's
AXA	Morgan Stanley
Bloomberg	Nan Inc
Cognizant Technology Solutions	Northwestern Mutual
Condé Nast	Pratt & Whitney
Creative Artists Agency	Otis Elevator Company
EY (Ernst & Young)	Ross Stores
Essence Digital	Syracuse Crunch
FDM Group	Syracuse University
Fidelity Investments General Electric	Tata Consultancy Services
IBM	Teach for America
IPG Mediabrands	Trunk Club
IPMorgan Chase & Co.	UNIQLO
KPMG LLP	W2O Group
Lockheed Martin	Yelp

AVERAGE STARTING SALARY \$50,776

# **GRADUATE SCHOOL BREAKDOWN**



## **TOP GRADUATE SCHOOLS**

Boston University
Carnegie Mellon University
Columbia University
Fordham University
George Washington University
Hofstra University
Hong Kong University of Science and
Technology
Johns Hopkins University

New York University
Northwestern University
Pratt Institute
Syracuse University
University at Buffalo
University of Denver
University of Pittsburgh
University of Southern California
Yale University

# **2017 Summary Report**SCHOOL OF ARCHITECTURE

Results reflect information on 92 of 111 undergraduate degree recipients, representing an 83% knowledge rate.

#### **OUTCOMES BREAKDOWN**



# **ACCEPTED JOBS**

# FEATURED EMPLOYERS

34% before

before graduation

Gensler

**AECOM** 

HOK

HOLT Architects

King + King Architects

Payette

Perkins Eastman

Robert A.M. Stern Architects

Skidmore, Owings & Merill

**SLCE Architects** 

46%

0-3 months after

12%

3-6 months after

8%

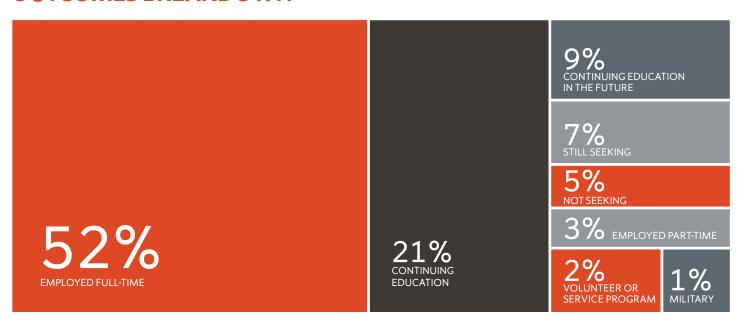
6+ months after

AVERAGE STARTING SALARY \$51,409

# **2017 Summary Report**COLLEGE OF ARTS & SCIENCES

Results reflect information on 908 of 1029 undergraduate degree recipients, representing an 88% knowledge rate.

#### **OUTCOMES BREAKDOWN**





# before graduation 28% 0-3 months after 3-6 months after

#### **FEATURED EMPLOYERS**

**A&E Networks** 

Bloomberg

Creative Artists Agency

EY (Ernst & Young)

Google

**Huffington Post** 

Morgan Stanley

National Institutes of Health

Pew Research Center

Sotheby's

AVERAGE STARTING SALARY \$46,277

6+ months after

# **2017 Summary Report** SCHOOL OF EDUCATION

Results reflect information on 109 of 138 undergraduate degree recipients, representing a 79% knowledge rate.

#### **OUTCOMES BREAKDOWN**





# 50% before graduation 36% 0-3 months after 11%

3-6 months after

6+ months after

#### **FEATURED EMPLOYERS**

Community Roots Charter School Connecticut Children's Medical Center Miami Dolphins New York City Department of Education North Syracuse Central School District **Orangetheory Fitness** Rochester Regional Health Syracuse Crunch Success Academy Charter Schools Woodland Park, NJ School Board

AVERAGE STARTING SALARY \$45,720

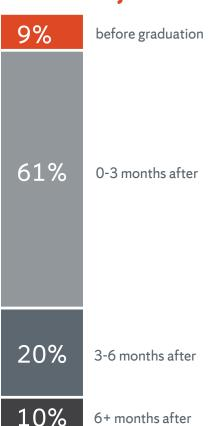
# COLLEGE OF ENGINEERING & COMPUTER SCIENCE

Results reflect information on 324 of 350 undergraduate degree recipients, representing a 93% knowledge rate.

#### **OUTCOMES BREAKDOWN**



# **ACCEPTED JOBS**



## **FEATURED EMPLOYERS**

Amazon

**BAE Systems** 

Bristol-Myers Squibb

General Dynamics

General Electric

IPMorgan Chase & Co.

Lockheed Martin

Nan Inc

**Pratt & Whitney** 

SRC Inc

AVERAGE STARTING SALARY \$65,088

# DAVID B. FALK COLLEGE OF SPORT & **HUMAN DYNAMICS**

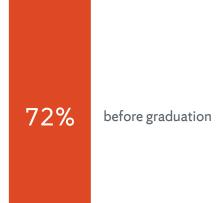
Results reflect information on 144 of 355 undergraduate degree recipients, representing a 41% knowledge rate.

#### **OUTCOMES BREAKDOWN**





# **FEATURED EMPLOYERS**



March of Dimes Momentum Worldwide

New York Mets

New York State Department of Health

Peace Corps

AmeriCorps

Teach For America

The Salvation Army

The Madison Square Garden Company

YWCA USA

18% 0-3 months after

10%

3-6 months after

AVERAGE STARTING SALARY \$39,742

# SCHOOL OF INFORMATION STUDIES

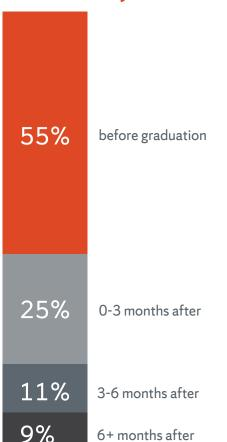
Results reflect information on 175 of 188 undergraduate degree recipients, representing a 93% knowledge rate.

#### **OUTCOMES BREAKDOWN**





# **FEATURED EMPLOYERS**



Cisco Meraki Cognizant Technology Solutions

**Deloitte** 

Amazon

EY (Ernst & Young)

Fidelity Investments

**HBO** 

JPMorgan Chase & Co.

Microsoft

MLB Advanced Media, L.P.

AVERAGE STARTING SALARY \$66,370

# MARTIN J. WHITMAN SCHOOL OF MANAGEMENT

Results reflect information on 400 of 441 undergraduate degree recipients, representing a 91% knowledge rate.

#### **OUTCOMES BREAKDOWN**



# **ACCEPTED JOBS**

72% before graduation

0-3 months after

28%

## **FEATURED EMPLOYERS**

Cognizant Technology Solutions
EY (Ernst & Young)
General Electric
IBM
JPMorgan Chase & Co.
KPMG
Macy's
Morgan Stanley
PwC
Ross Stores

# AVERAGE STARTING SALARY \$59,456

To collect career outcomes, SU Career Services uses National Association of Colleges and Employers (NACE) standards. The Whitman School of Management uses stricter standards of its national professional organizations associated with AACSB-accredited business schools, MBA Career Services and Employer Alliance (MBACSEA) and National Undergraduate Business Symposium (NUBS). Following these standards, 92% of Whitman students seeking full-time positions obtained them within 90 days of graduation.

# S.I. NEWHOUSE SCHOOL OF PUBLIC COMMUNICATIONS

Results reflect information on 409 of 476 undergraduate degree recipients, representing an 86% knowledge rate.

#### **OUTCOMES BREAKDOWN**



# **ACCEPTED JOBS**

30% before graduation

24% 0-3 months after

37% 3-6 months after

#### **FEATURED EMPLOYERS**

Bustle

Creative Artists Agency

Google

**Hearst Communications** 

MLB.com

**NBC** Universal

W20 Group

Warner Bros. Entertainment

The Washington Post

Wieden+Kennedy

AVERAGE STARTING SALARY \$40,484

# **2017 Summary Report**COLLEGE OF VISUAL & PERFORMING ARTS

Results reflect information on 228 of 502 undergraduate degree recipients, representing a 45% knowledge rate.

#### **OUTCOMES BREAKDOWN**



# **ACCEPTED JOBS**

before graduation

38%
0-3 months after

3-6 months after

6+ months after

#### **FEATURED EMPLOYERS**

Bailey Bishop Design

BARKER
Blumhouse Productions
Brooklyn Academy of Music
Condé Nast
Jersey Boys National Tour
Louis Vuitton
The Metropolitan Museum of Art

The Metropolitan Museum of Ar New York Theatre Workshop Universal Music Group

AVERAGE STARTING SALARY \$42,723

# Syracuse University Career Services

Prepared by:

Syracuse University Career Services | Division of Enrollment and the Student Experience 235 Schine Student Center | Syracuse, NY careerservices.syr.edu