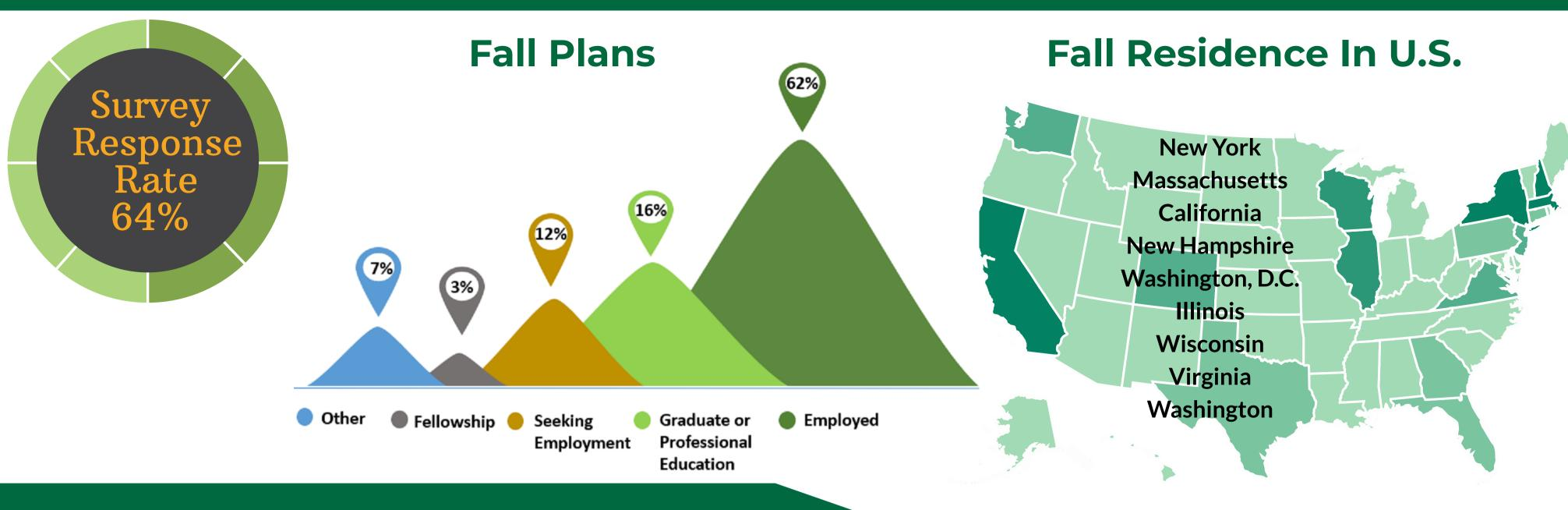
Dartmouth

2023 Cap and Gown Survey Results





Fall Residence **International**

Country	Count
Japan	4
Norway	2
Canada	1
China	1
France	1
Ireland	1
Kenya	1
Netherlands	1
Spain	1

56%

Employment Outcomes

Industries & Median Starting Salary Range



32% Finance \$90,000+



15% Business & **Management Consulting** \$90,000+



14% Technology \$90,000+




12% Health & Sciences \$60,000 - \$69,000

\$50,000 - \$59,000



9% Education \$40,000 - \$49,000



5% Arts/Media/ **Entertainment** \$50,000 - \$59,000

3% Manufacturing & Engineering

\$80,000 - \$89,000

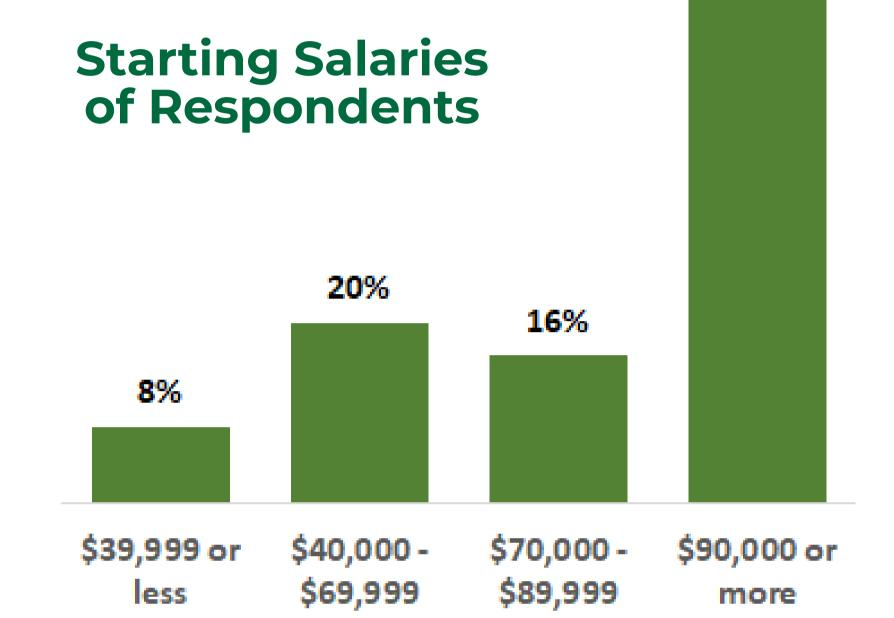


3% Law, Legal Services, **Judicial** \$60,000 - \$69,000





4% Other \$50,000 - \$59,000



Sample Starting Roles

Sample Employers

AlphaSights Amazon Appian Apple Bain & Company Booz Allen Hamilton Brigham and Women's Hospital Cornerstone Research **Deloitte**

DraftKings Epic Systems EY-Parthenon Forbes Media Google Goldman Sachs Health Advances **IBM Mastercard Microsoft** National Institutes of Health

Netflix Ogilvy Peace Corps PwC Roblox Smithsonian Institute Sony Pictures Teach for America Trinity Life Sciences

Actuarial Assistant Artist/Performer Business Analyst Consultant Data Analyst Designer Digital Editor **Economist** Engineer Entrepreneur


Financial Analyst Government Affairs & Contracts Specialist Investment Banker Marketing Associate Military Service Operations Specialist Paralegal/Legal Aide Policy Analyst Political Aide Product Manager Project Manager Public Health Worker

Real Estate Analyst Research Assistant Scientific/Lab Technician Software Developer Sports Analyst Teacher **Technical Consultant** Writer/Journalist/Editor

Further Education

Top Graduate Schools and Degree Pursuing Next Year





5% Cornell







4% Stanford 4% U of Chicago

3% London School of **Economics**



2% Georgetown

22% Dartmouth

2% Harvard

2% Columbia



